

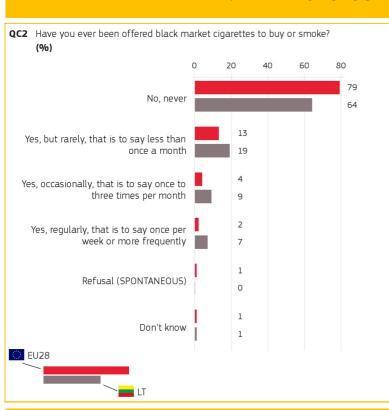


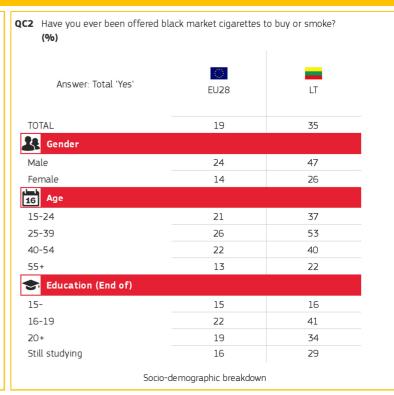
Special Eurobarometer 443

#### ILLICIT TOBACCO TRADE

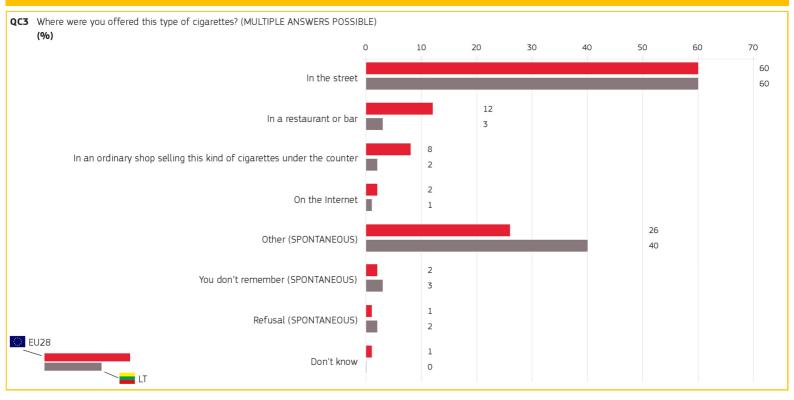
LITHUANIA Published: July 2016

#### 1. PENETRATION OF CIGARETTES IN THE BLACK MARKET





## 2. WHERE DO CONSUMERS GET THEIR BLACK MARKET CIGARETTES? (1/2)







Methodology: face-to-face

Special Eurobarometer 443

#### ILLICIT TOBACCO TRADE

Published: July 2016

LITHUANIA

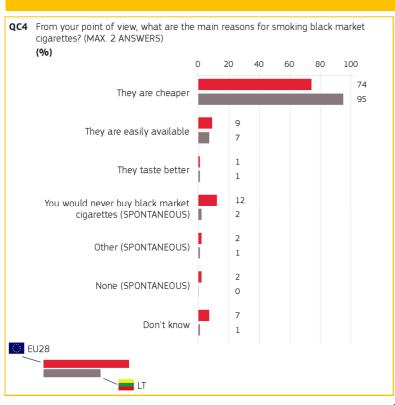
# 2. WHERE DO CONSUMERS GET THEIR BLACK MARKET CIGARETTES? (2/2)

QC3	Where were you offered this type of cigarettes? (MULTIPLE ANSWERS POSSIBLE) (%)			
	Answer: In the street	EU28	LT	
TC	DTAL	60	60	
2	Gender			
М	ale	62	58	
Fe	emale	57	62	
16	Age			
15	5-24	60	67	
25	5-39	60	61	
40	0-54	60	53	
55	5+	59	62	
	Socio-c	lemographic breakdown		

QC3 Where were you offered this type of cigarettes? (MULTIPLE ANSWERS POSSIBLE) (%)			
Answer: In a restaurant or bar	EU28	LT	
TOTAL	12	3	
<b>Gender</b>			
Male	13	4	
Female	12	0	
16 Age			
15-24	10	2	
25-39	13	7	
40-54	13	0	
55+	13	1	
Socio-den	nographic breakdown		

Base: respondents who have been offered black market cigarettes to buy or smoke

#### 3. REASONS FOR SMOKING BLACK MARKET CIGARETTES







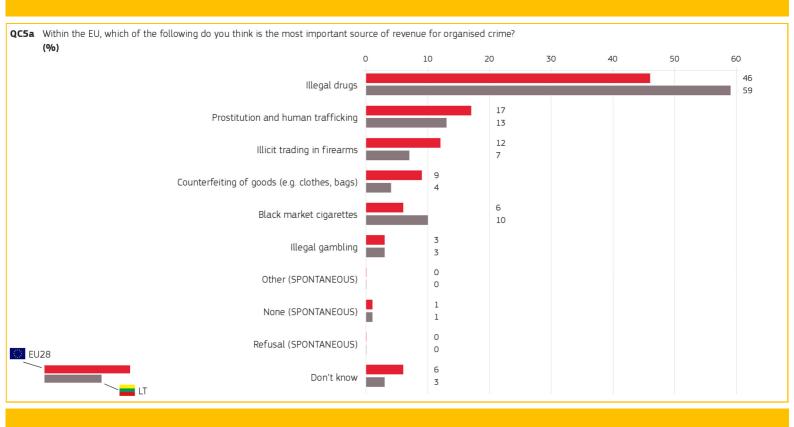


Special Eurobarometer 443

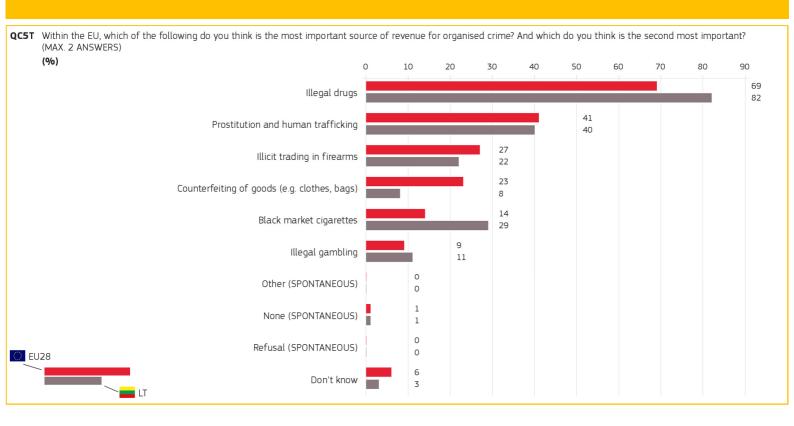
ILLICIT TOBACCO TRADE

LITHUANIA Published: July 2016

## 4. SINGLE MOST IMPORTANT SOURCE OF REVENUE FOR ORGANISED CRIME



### 5. TWO MOST IMPORTANT SOURCES OF REVENUE FOR ORGANISED CRIME





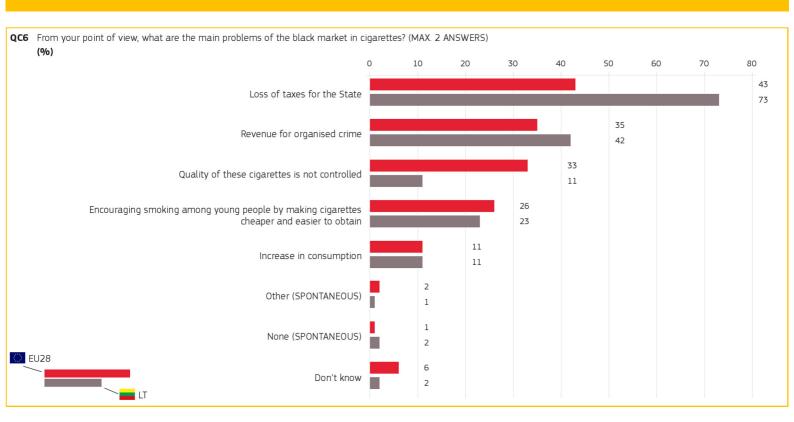


Special Eurobarometer 443

# ILLICIT TOBACCO TRADE

LITHUANIA Published: July 2016

# 6. MAIN CONCERNS REGARDING CIGARETTES IN THE BLACK MARKET



Prom your point of view, what cigarettes? (MAX. 2 ANSWERS) (%)	of the black market in	
Answer: Loss of taxes for the State	EU28	LT
TOTAL	43	73
Gender		
Male	45	73
Female	41	73
16 Age		
15-24	35	58
25-39	41	74
40-54	46	81
55+	44	72
Education (End of)		
15-	40	69
16-19	45	74
20+	44	78
Still studying	37	55
Socio-c	demographic breakdown	

Prom your point of view, what are the main problems of the black market i cigarettes? (MAX. 2 ANSWERS)  (%)				
Answer: Revenue for organised crime	EU28	LT		
TOTAL	35	42		
Gender				
Male	37	41		
Female	33	44		
16 Age				
15-24	30	34		
25-39	35	44		
40-54	36	46		
55+	36	43		
<b>Solution</b> (End of)				
15-	30	38		
16-19	35	41		
20+	40	46		
Still studying	33	42		
Socio-de	emographic breakdown			