

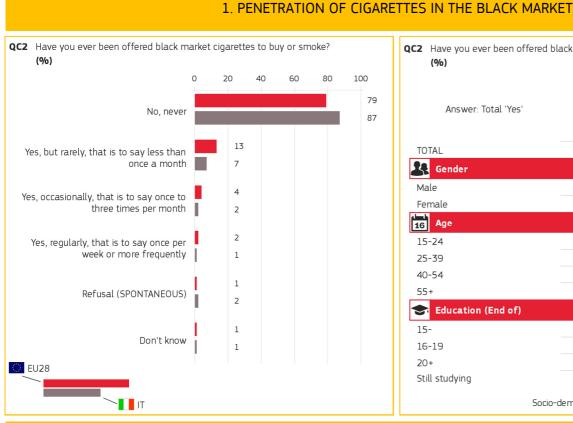


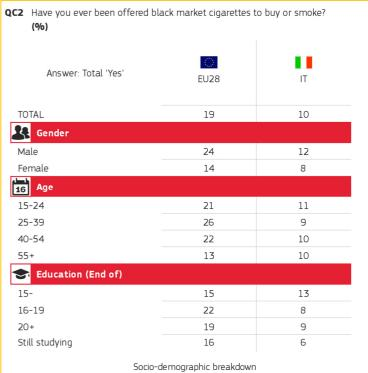
Methodology: face-to-face

Special Eurobarometer 443

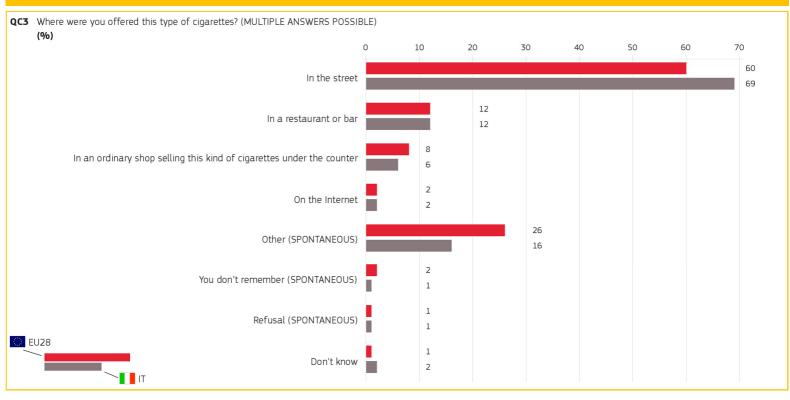
ILLICIT TOBACCO TRADE

ITALY Published: July 2016





2. WHERE DO CONSUMERS GET THEIR BLACK MARKET CIGARETTES? (1/2)







Methodology: face-to-face

Special Eurobarometer 443

ILLICIT TOBACCO TRADE

ITALY Published: July 2016

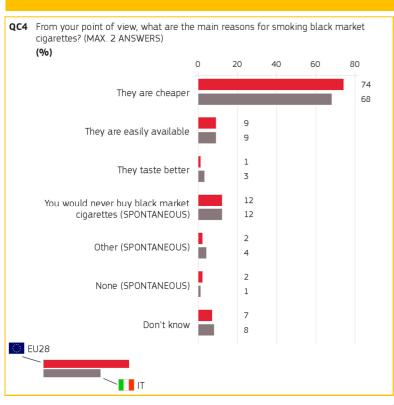
2. WHERE DO CONSUMERS GET THEIR BLACK MARKET CIGARETTES? (2/2)

QC3	Where were you offered this type of cigarettes? (MULTIPLE ANSWERS POSSIBLE) (%)			
	Answer: In the street	© EU28	IT	
TC	DTAL	60	69	
3	Gender			
M	ale	62	70	
Fe	emale*	57	69	
16	Age			
15	5-24*	60	80	
25	5-39*	60	68	
40)-54*	60	68	
55	5+*	59	68	
	Socio-c	demographic breakdown		
5				

QC3 Where were you offered this type (%)	of cigarettes? (MUL	TIPLE ANSWERS POSSIBLE
Answer: In a restaurant or bar	EU28	IT
TOTAL	12	12
Sender Gender		
Male	13	15
Female*	12	8
16 Age		
15-24*	10	19
25-39 [*]	13	21
40-54 [*]	13	0
55+*	13	13
Socio-den	nographic breakdown	

Base: respondents who have been offered black market cigarettes to buy or smoke
* Insufficient base: results should be interpreted with caution

3. REASONS FOR SMOKING BLACK MARKET CIGARETTES







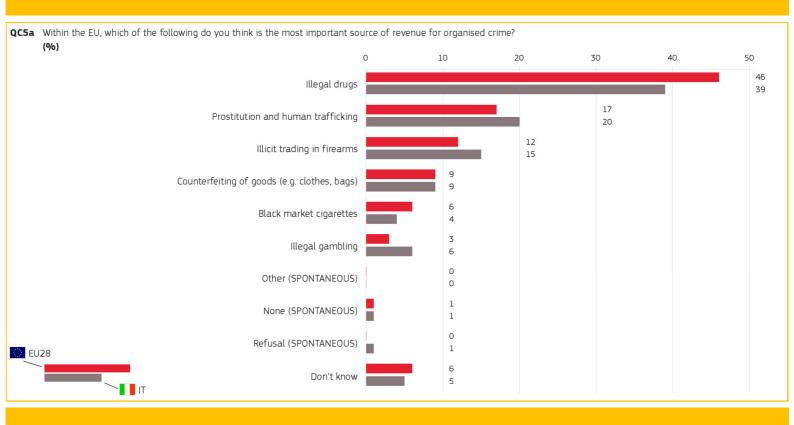


Special Eurobarometer 443

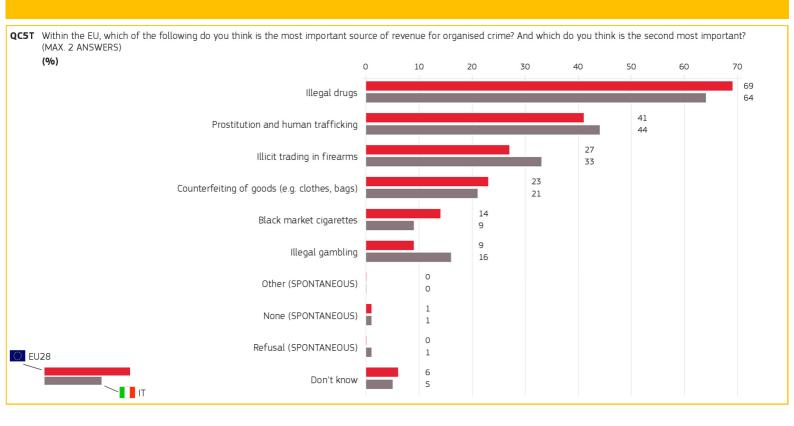
ILLICIT TOBACCO TRADE

ITALY Published: July 2016

4. SINGLE MOST IMPORTANT SOURCE OF REVENUE FOR ORGANISED CRIME



5. TWO MOST IMPORTANT SOURCES OF REVENUE FOR ORGANISED CRIME







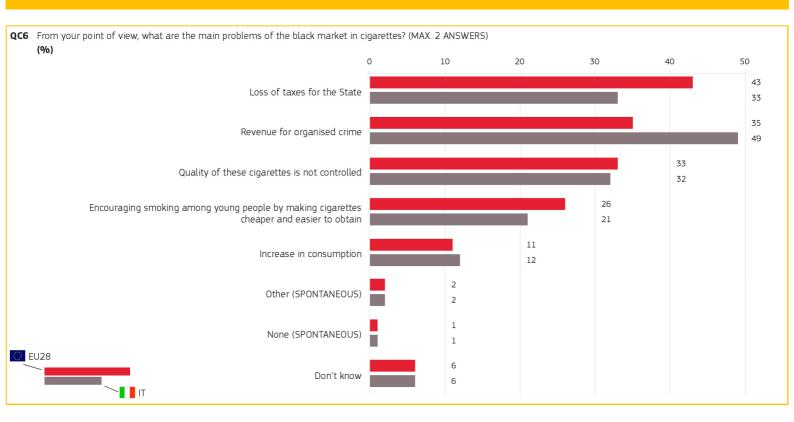
Methodology: face-to-face

Special Eurobarometer 443

ILLICIT TOBACCO TRADE

ITALY Published: July 2016

6. MAIN CONCERNS REGARDING CIGARETTES IN THE BLACK MARKET



QC6 From your point of view, what a cigarettes? (MAX. 2 ANSWERS) (%)			
Answer: Loss of taxes for the State	EU28	IT	
TOTAL	43	33	
Gender			
Male	45	32	
Female	41 34		
16 Age			
15-24	35	32	
25-39	41	33	
40-54	46	35	
55+	44	32	
Education (End of)			
15-	40	25	
16-19	45	36	
20+	44	35	
Still studying	37	35	
Socio-d	lemographic breakdown		

	From your point of view, what are the main problems of the black market in cigarettes? (MAX. 2 ANSWERS) (%)			
Answer: Revenue for organised crime	EU28	IT		
TOTAL	35	49		
Gender				
Male	37	53		
Female	33	44		
16 Age				
15-24	30	49		
25-39	35	49		
40-54	36	46		
55+	36	50		
education (End of)				
15-	30	51		
16-19	35	45		
20+	40	54		
Still studying	33	54		